Esprit® Series Mounts CORNER, PEDESTAL, POLE, AND WALL

Product Features

- Low Cost
- For Use with Esprit[®] Series Integrated Positioning Systems in Corner, Pedestal, Pole, and Wall Applications
- Can Also Be Used in Parapet Applications When Used with Appropriate Mount Adapter
- · Constructed of Aluminum
- Features Cable Feedthrough
- · Easy to Install
- For Indoor or Outdoor Applications

The **Esprit® Series** mounts include the EWM wall mount, EPM pole mount, ECM100 corner mount, EPP pedestal adapter, and the EA4348 EWM-to-Legacy® adapter.

All mounts are aluminum and feature a feedthrough opening to conceal electrical cables. They have a gray, polyester powder coat finish.

The EWM wall mount is the essential component in this series. It can be used as a stand-alone mount for wall applications or in conjunction with the EPM pole mount, ECM100 corner mount, or PP100 parapet mount. When used with the EA4348 adapter, the EWM can also be mounted to a Legacy PP300L, PP301L, or PP4348 parapet mount.

The EWM wall mount is easy to install and requires no special tools. The Esprit integrated positioning system attaches directly to the EWM with three stainless-steel screws and washers. The mount can be attached to any vertical load-bearing surface with four fasteners suitable for the mounting surface (not supplied). Stainless-steel nuts and washers are supplied for attaching the EWM to the mounting studs on the pole, corner, and parapet mounts.

The EPP pedestal adapter is designed to adapt an Esprit integrated positioning system to pedestal mounts, such as the PM2000 or PM2010. Three stainless-steel nuts and washers are provided to secure the Esprit system to the adapter.

The EA4348 EWM-to-Legacy adapter can also be used to retrofit corner-, pole-, and parapet-mounted Legacy systems with Esprit integrated positioning systems. The EA4348 will make any CM400, PA402, PP400, PP300L/PP301L, and PP4348 Legacy mount compatible with the EWM wall mount.



ESPRIT SYSTEM MOUNTED ON EWM WALL MOUNT



EWM WALL MOUNT




EPM POLE ADAPTER



EPP PEDESTAL ADAPTER



ADAPTER





TECHNICAL SPECIFICATIONS

MODELS

ECM100 Esprit® corner mount; for use with EWM wall

mount

EPP Esprit pedestal adapter; for use with PM2000/

PM2010 pedestal mount

Esprit pole adapter; for use with EWM wall EPM

mount

EWM Esprit wall mount

EA4348 EWM-to-Legacy® adapter; for use with PP300L,

PP301L, and PP4348 parapet mounts

GENERAL

Construction Aluminum Finish

Mounting Method

Gray polyester powder coat

ECM100

Attached to mounting surface with eight fasteners (not supplied)

EPP Attached to a compatible mount (such as the

PM2000/PM2010) with four fasteners

(not supplied)

Attached to a pole with three stainless-steel **EPM**

straps (supplied). Straps fit 3-inch (7.62 cm) to

8-inch (20.32 cm) diameter pole.

EWM Attached to the mounting surface with four

fasteners (not supplied) EA4348

Attached to Legacy corner, pole, or parapet

mount with four fasteners (nuts and split lock

washers supplied with Legacy mount)

Cable feeds through the EWM mount into the Cable Entry Esprit system; ECM100, EPA, and EPM mounts

have a cable feedthrough hole in center

Maximum Load

EPP Not applicable 75 pounds (34 kg) ECM100 **EPM** 100 pounds (45 kg) 30 pounds (14 kg) **EWM** EWM with EA4348 30 pounds (14 kg)

Weight <u>Unit</u> Shipping EPP 0.6 lb (0.3 kg) 1.0 lb (0.45 kg) ECM100 3.0 lb (1.4 kg) 6.0 lb (2.7 kg) 2.2 lb (1.0 kg) FPM. 4.0 lb (1.8 kg)

EWM 1.5 lb (0.7 kg) 3.0 lb (1.4 kg) EA4348 1.2 lb (0.5 kg) 3.0 lb (1.4 kg)

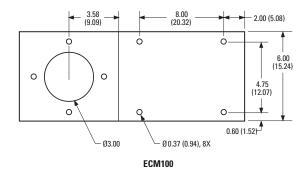
OPTIONAL MOUNT ADAPTERS

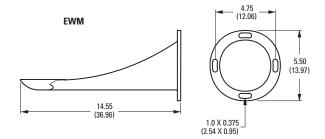
PP100 Parapet (wall) mount. Use with EWM wall mount PP300L, PP301L Parapet (corner) mount. Use with EWM wall

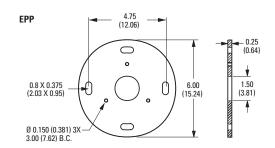
mount and EA4348 adapter

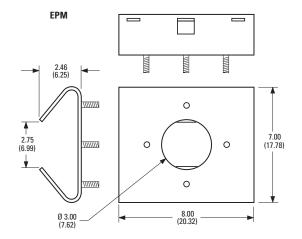
PP4348 Parapet (rooftop) mount. Use with EWM wall

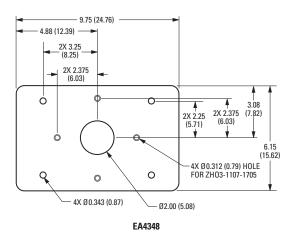
mount and EA4348 adapter











NOTE: VALUES IN PARENTHESES ARE CENTIMETERS; ALL OTHERS ARE INCHES.



Pelco, Inc. Worldwide Headquarters:

3500 Pelco Way, Clovis, California 93612-5699 USA USA & Canada Tel: (800) 289-9100 • FAX: (800) 289-9150 International Tel: +1 (559) 292-1981 • FAX: +1 (559) 348-1120 www.pelco.com